

GUIDE FOR PARENTS MAKING PAYMENTS ON SCOPAY

This Guide provides help with the following

- How to add items to your basket
- How to make a payment using a new card
- How to make a payment using a saved card
- How to save and remove payment card details
- How to view your child's school meal history



All parents:

How to Manage your SCOPAY Account

How to Set up Alerts (for low balances, new trips and products, Parents' Evening Meetings)

Parents should check with their school to see which of the following options are available to you:

How to **Order Dinners** Online How to **Book Clubs** Online How to **Book a Parents' Evening Meeting**




You might see slight variations to the SCOPAY layout depending on the type and size of screen display you are using.

HOW DO I ADD ITEMS TO MY BASKET?

(1) To enable you to register your child's SCOPAY account you will need a letter or email from your school with a unique Link Code or QR Code. You will also need an active email address. Once your account is created, you will receive an email with a link which will enable you to verify the account.

Step 1 Go to the www.scopay.com website or the SCOPAY Mobile App and login with your email address and password





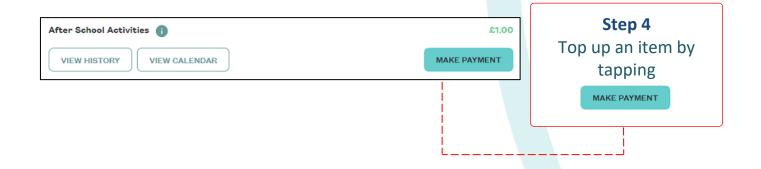
Step 2 Select the child you wish to make a payment for

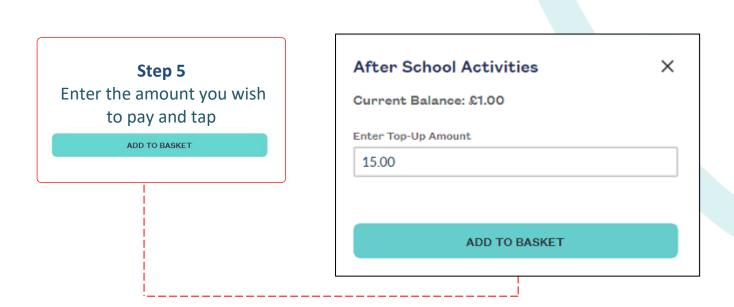
ACCOUNT BALANCES

Step 3
Tap the item name or the

VIEW HISTORY
button to view further details

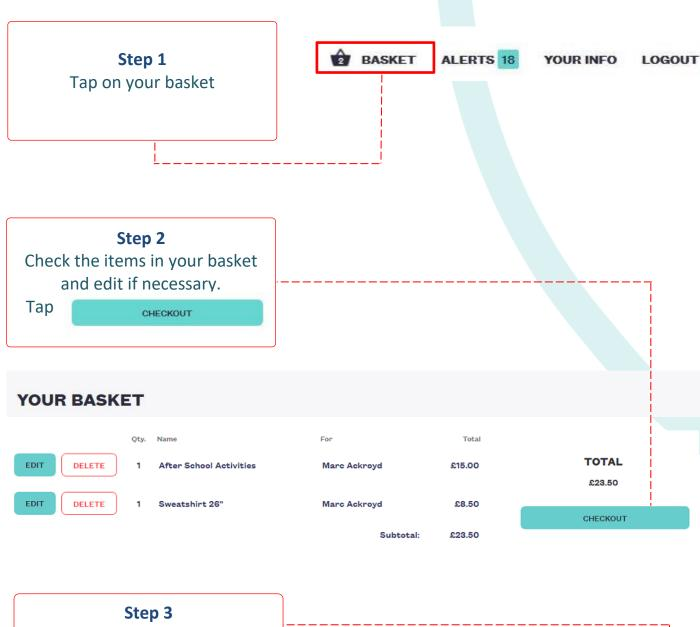
After School Activities	£1.00
VIEW HISTORY VIEW CALENDAR	MAKE PAYMENT
Breakfast Club (i)	-£8.00
VIEW HISTORY ORDER SESSIONS	MAKE PAYMENT
Dinner Money (i)	-£16.00
VIEW HISTORY ORDER MEALS	MAKE PAYMENT

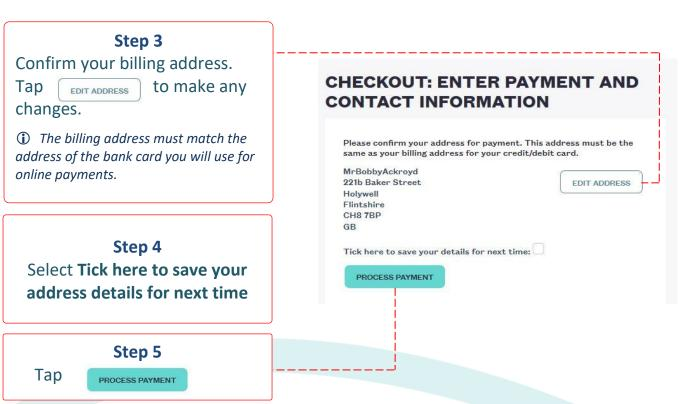






HOW DO I CHECKOUT USING A NEW CARD?





Step 6

Select your payment method, enter your card details and tap

PAY NOW

Note that that the payment page might look different to this example if your child's school uses a Local Authority payment Gateway.



Card number Card number		
Expiry date	Security code	
MM/YY	© W	
Save card details		
	PAY NOW	

ave card reference	
CardOne CardOne	
Cardone	

Step 7

If you choose to **Save card details**, then you will need to
enter a **Saved Card Reference**

Step 8

After selecting you may need to authorize the payment in your banking app. Then your receipt will be displayed on SCOPAY and you will receive an email confirming your purchase

(remember to check your email spam/junk folder)

PAYMENT DETAILS					
Please keep this receipt for your records.			VIEW PRINTER FRIENDLY VERSION		
Item	For	Price	Quantity	Total	Order status
After School Activities	Marc Ackroyd	£15.00	1	£15.00	
Sweatshirt 26"	Marc Ackroyd	£8.50	1	£8.50	Open
Totals		Payment status			
Total: £23.50		Paid online	e	SCOPA	Y
Billing information		Payment inf	ormation		
62 Graham Road		Transaction number:			
		10000003	34		
Flintshire, OX6 1ZG		_	ed: 20 May 20	019	
GB		11:47			
sm@tucasi.com		Status: COMPLETE			

Your child's balance will be updated on SCOPAY and in school. Note that for secondary schools topping up canteen accounts, it might take up to an hour for the canteen to pull the payments down to their system. Please check with the school office for further information.

HOW DO I CHECKOUT USING SAVED CARD?

Step 1 After checking out your basket and selecting to Process Payment, if you have a saved card you can choose USE SAVED CARD





Step 3

You may need to authorize the payment in your Mobile Banking App. Then your receipt will be displayed on SCOPAY and you will receive an email confirming your purchase

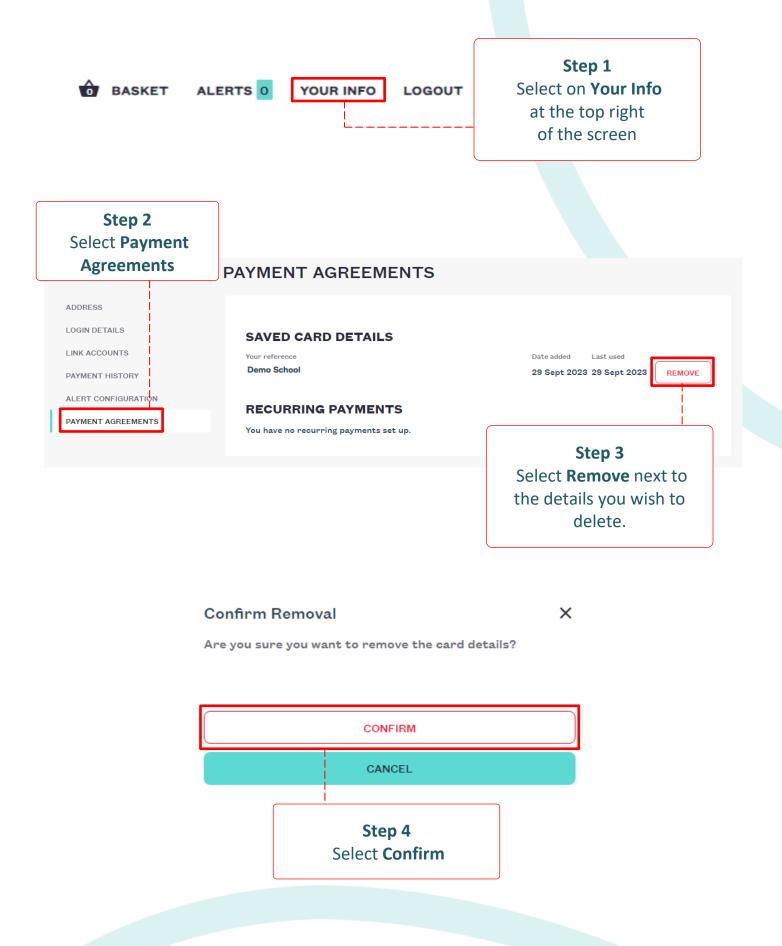
(remember to check your email spam/junk folder)

(i) Your child's balance will be updated on SCOPAY and in school.

Note that for secondary schools topping up canteen accounts, it might take up to an hour for the canteen to pull the payments down to their system.

Please check with the school office for further information.

HOW DO I REMOVE A SAVED PAYMENT CARD?

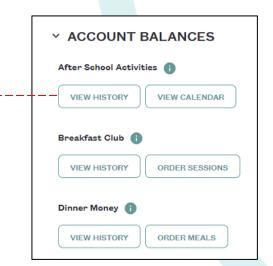


HOW DO I VIEW MY CHILD'S SCOPAY HISTORY?

PRIMARY SCHOOLS

Tap **VIEW PRODUCTS**Tap **VIEW HISTORY**

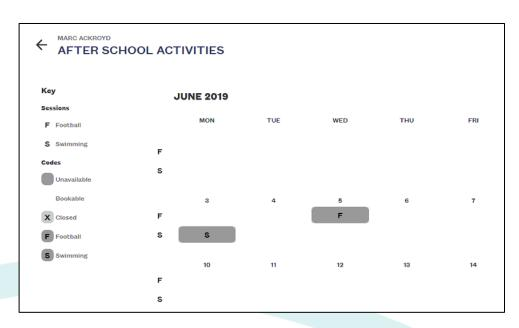
Payment History for the account or product will be displayed
This will include Online transactions as well as Cash or Cheque paid in school



PAYMENT HISTORY FOR AFTER SCHOOL ACTIVITIES Date of last online payment: 20 May 2019 11:47 £15.00 Last online payment amount: VIEW CALENDAR Current balance: £16.00 Description Date Paid Amount After School Activities 20 May 2019 11:47 Online £15.00 25 Apr 2019 16:50 Online £1.00 After School Activities

Tap

Any booked sessions will
be displayed together
with the Key



SECONDARY SCHOOLS



You will see all online payments and the purchases made in the cafeteria.

← PAYMENT HISTORY FOR CAFETERIA ACCOUNT

Description	Date	Paid	Amount
Cafeteria account	15 Mar 2019 16:26	Online	£15.00
1 x Water Lrg, 1 x Mini Cuplet, 1 x Large Baguette	15 Mar 2019 12:30	Online	-£2.68
1 x Misc, 1 x Tray Bakes, 1 x Sandwich	14 Mar 2019 13:15	Online	-£3.11

SUMMARY

Date of last online payment: 16 Mar 2019 16:25

Last online payment amount:

£15.00

Current balance:

£18.00

(i) If you need help with SCOPAY or for further enquiries, please contact the School Office at your child's school.